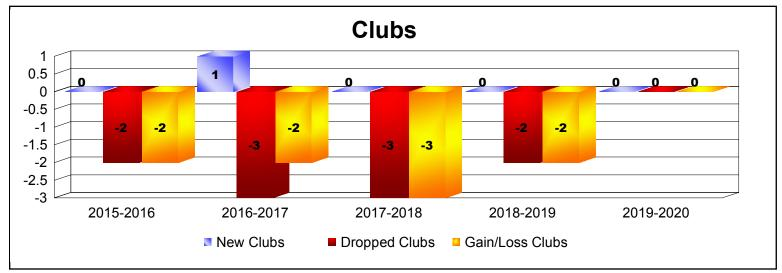
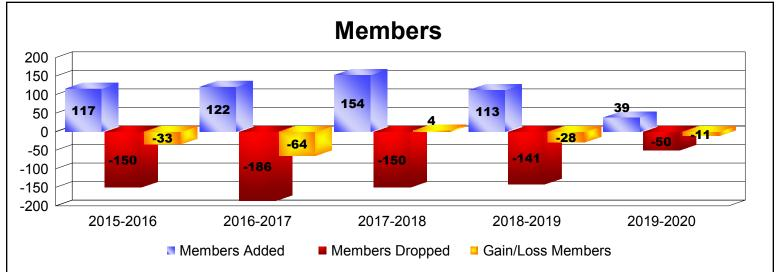
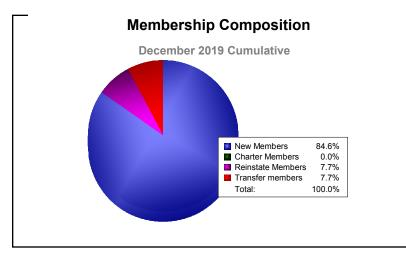
District 25 B

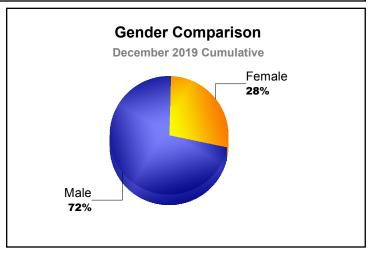
As of December 2019 Cumulative

Year	New Clubs	Dropped Clubs	Gain/ Loss Clubs	New Members	Charter Members	Reinstate Members	Transfer Members	Total Member Added	Total Members Dropped	Gain/ Loss Members
2015-2016	0	-2	-2	94	2	8	13	117	-150	-33
2016-2017	1	-3	-2	87	22	5	8	122	-186	-64
2017-2018	0	-3	-3	131	7	4	12	154	-150	4
2018-2019	0	-2	-2	102	2	4	5	113	-141	-28
2019-2020	0	0	0	33	0	3	3	39	-50	-11
Average	0	-2	-2	89	7	5	8	109	-135	-26









MBR0065 Page 1 of 1 1/6/2020 4:31:45AM